SURVEY ON **Integrated Shield Plan Providers**

Text by Dr Ng Chee Kwan, SMA 1st Vice President

The majority of specialists had issues with the implementation of Integrated Shield Plan (IP) panels, and the implementation of IP panels and pre-authorisation had an impact on patients' auality of care.

Many Singaporeans depend on IPs to cover for their hospitalisation costs in private hospitals. The IPs cover the costs of the hospital facilities, room and board, as well as the fees of the private specialists. Private specialists, especially those who treat mainly Singaporeans with IP policies, are particularly affected when there are changes in these policies.

In 2016, the Health Insurance Task Force (HITF) came up with several recommendations to tackle the rising cost of health insurance in Singapore, including the introduction of fee benchmarks, implementation of panels of preferred healthcare providers, and pre-approval of medical treatments.¹ Accordingly, the Ministry of Health (MOH) came up with fee benchmarks for over 200 common surgical procedures.² IP providers implemented panels of preferred specialists, who provide inpatient treatment at rates that have been pre-determined by the IP providers. Patients are incentivised by their IPs to get treated by panel specialists, as they incur lower upfront costs and benefit from a longer period of post-hospitalisation cover. Subsequently, IP providers implemented a pre-authorisation process in which specialists are required to submit information on patients' medical conditions, proposed treatment and estimated costs for IP provider's approval before hospitalisation.

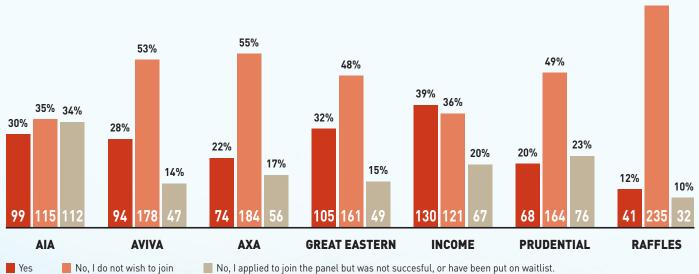
Anecdotally, many specialists had expressed their concerns about the implementation of the panels as well as the preauthorisation process. These complaints included:

- a. Panel specialists are remunerated insufficiently, often below the lower range of the fee benchmarks;
- b. It is difficult for doctors to get on some panels;
- c. It is difficult for panel doctors to refer patients to an appropriate specialist due to limited choices;
- d. The amount of information requested in the preauthorisation form is excessive;
- e. The pre-authorisation process causes undue delay in patients' treatment; and
- f. The amount pre-authorised is insufficient to cover the total bill.

SMA thus commissioned an online survey to obtain specialists' opinions on these issues.

The survey was conducted on the online SurveyMonkey platform, between 18 September and 2 October 2020. An invitation to participate in the survey was emailed to all SMA Members on the mailing list on 18 September 2020, and a second reminder was sent on 27 September 2020. In addition, a direct link to the survey was provided to SMA Council members for the purpose of distribution via WhatsApp chat groups. The survey comprised 25 questions (https://bit.ly/2R6OwPp). Specialists were required to provide their names and MCR numbers, as a measure to improve the validity of the survey.

71%



No, I applied to join the panel but was not succesful, or have been put on waitlist.

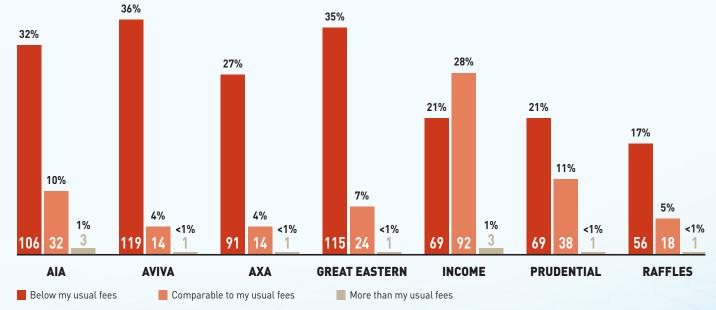
Figure 1. Are you on these integrated shield plan panels?

There were 333 specialists who completed the survey, of which 97% were practising in private practice and 3% in restructured hospitals. The summary and discussion of the results of the survey are as follows:

- The participation of specialists in panels was relatively low, with the lowest at 12% (Raffles Health) and highest at 39% (NTUC Income). A substantial percentage of specialists did not wish to join panels, ranging from 35% (AIA) to 71% (Raffles Health). There was a significant percentage of specialists who wished to join panels but were not able to do so, ranging from 10% (Raffles Health) to 34% (AIA) (see Figure 1).
- Across the IP panels, the majority of panel specialists responded that the panels only allowed remuneration below their usual fees, with the exception of the NTUC Income panel, where the majority of panel specialists responded that the panel allowed remuneration comparable to their usual fees (see Figure 2).
- 53% of specialists had more than ¼ of their patients seek treatment elsewhere because they were not on the patients' IP panel (see Figure 3). This shows that the introduction of IP panels has affected specialists' practice in that a significant number of patients decided to seek treatment elsewhere when the respondent was not on the patients' IP panels.
- 63% of specialists had a view that IP providers should allow all specialists to join their panels (see Figure 4a). In addition, 14% of specialists who selected "Others" gave comments that there should not be IP panels (see Fig 4b).
- 64% of specialists would accept minimum remuneration at the mid-range of the MOH fee benchmarks, 22% would accept minimum remuneration at the upper bound of the fee benchmarks, and 13% would accept minimum remuneration at the lower bound of the fee benchmarks. None of the specialists would accept remuneration below the fee benchmarks (see Figure 5).
- 57% of specialists had previously been unable to refer patients to an appropriate panel specialist, due to limited choice, while 11% did not have this problem (see Figure 6).

This is a surprising statistic and reinforces the view that the current number of specialists in IP panels is insufficient to provide for patients' total healthcare needs.

- With regard to pre-authorisation, 56% of specialists thought that the information requested in the preauthorisation form was excessive, while 34% did not think so (see Figure 7). The percentage of specialists that responded that the pre-authorisation process of the IP provider had caused an undue delay in their patients' treatment ranged from 9% (Raffles Health) to 35% (AIA) (see Figure 8). The percentage of specialists that responded that there were instances when the amount pre-authorised by the IP provider was insufficient to cover the total estimated bill ranged from 11% (Raffles Health) to 46% (AIA) (see Figure 9). Overall, the results suggest that the pre-authorisation process could be improved.
- The percentage of specialists that responded that the insurance companies had previously questioned their clinical indication for treatment ranged from 15% (Raffles Health) to 48% (Aviva) (see Figure 10). This demonstrates a shift in IP providers' attitude in actively questioning doctors' treatment before they are willing to authorise treatment.
- When specialists were asked to rate their experiences with the IP providers, the mean experience rating (1 representing the worst experience, 5 representing the best experience) ranged from 2.11 (Aviva) to 3.24 (NTUC Income). Only two insurance companies (NTUC Income and Prudential) achieved a mean rating above 3 (see Figure 11). This could be due to attractive remuneration rates NTUC Income has the best remuneration rates (see Figure 2). In addition, specialists had more positive experiences with these insurers they had less issues with NTUC Income and Prudential in terms of delays in patients' treatment (see Figure 8) and questioning of clinical indications for treatment (see Figure 10).



• The key statistics from the survey are listed in Table 1.

Figure 2. If you are an IP panel specialist, how do the fees that you are allowed to charge compare with your usual fees?

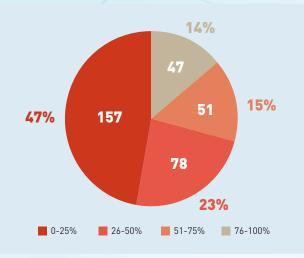


Figure 3. What proportion of your patients decide to seek treatment elsewhere because you are not on their IP panel?

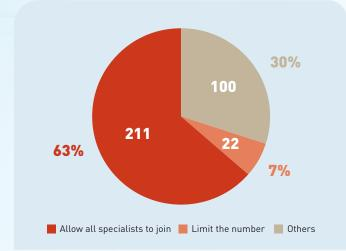


Figure 4a. What is your view with regard to insurance companies accepting specialists into their IP panels?

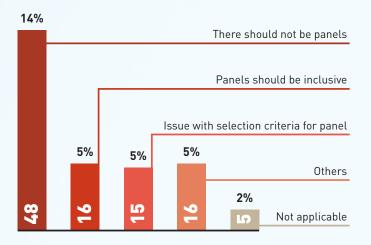


Figure 4b. What is your view with regard to insurance companies accepting specialists into their IP panels? Comments made under 'Others'

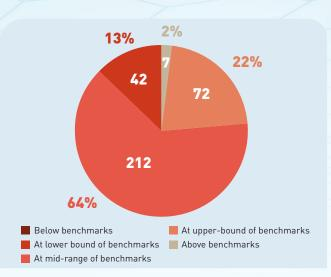


Figure 5. What is the minimum remuneration that you would accept as a panel specialist, using MOH fee benchmarks as a reference?

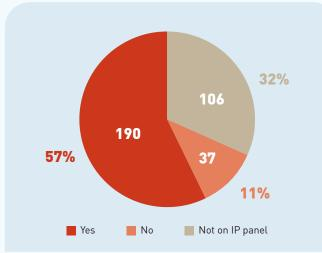


Figure 6. If you are on IP panels, have you previously been unable to refer your patients to an appropriate panel specialist, due to limited choice?

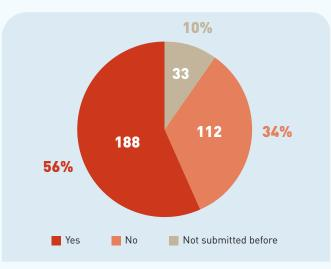
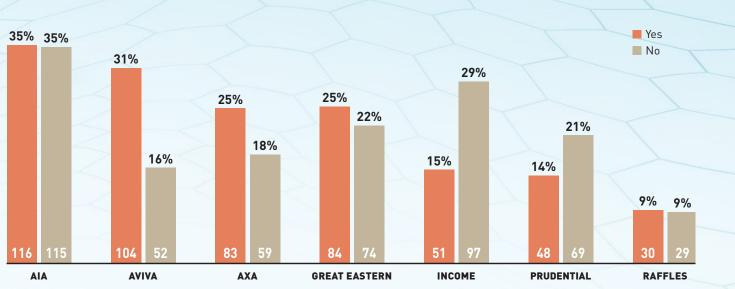


Figure 7. Do you think that the information requested in the preauthorisation form is excessive?

24 APR 2021 SMA NEWS





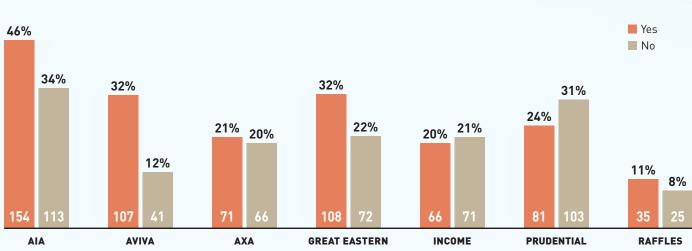


Figure 9. Have there been instances when the amount pre-authorised by the insurance companies was insufficient to cover the total estimated bill?

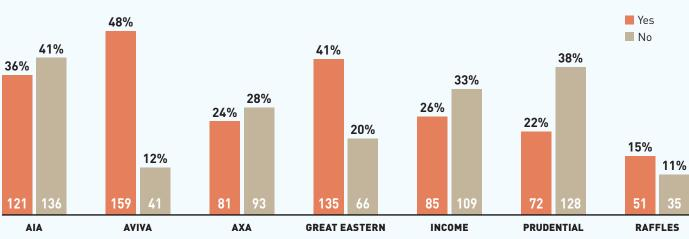
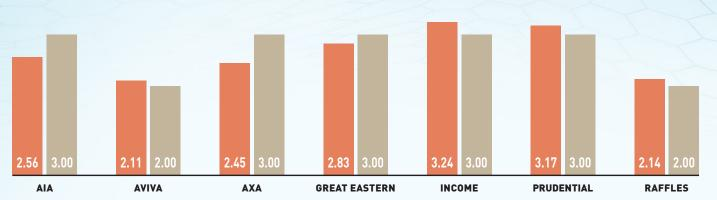


Figure 10. Have the insurance companies previously questioned your clinical indication for treatment?



Mean Median

Figure 11. On a scale of 1 to 5, how would you rate your experience with this insurer?

Table 1. Key Statistics

Number of specialists who completed the survey	333
Percentage of specialists on IP panels	12 to 39 *
Percentage of specialists who did not wish to join IP panels	35 to 71 *
Percentage of specialists who were unsuccessful in joining IP panels	10 to 34 *
Percentage of specialists who had more than ¼ of their patients seeking treatment elsewhere because of IP panels	53
Percentage of specialists who had a view that IP providers should allow all specialists to join their panels	63
Percentage of specialists who would accept minimum remuneration at the mid-range of the MOH fee benchmarks	64
Percentage of specialists who had previously been unable to refer patients to an appropriate panel specialist, due to limited choice	57
Percentage of specialists who thought that the information requested in the pre-authorisation form was excessive	56
Percentage of specialists that responded that the pre-authorisation process of the IP provider had caused an undue delay in their patients' treatment	9 to 35 *
Percentage of specialists that responded that there were instances when the amount pre-authorised by the IP provider was insufficient to cover the total estimated bill	11 to 46 *
Percentage of specialists that responded that the insurance companies had previously questioned their clinical indication for treatment	15 to 48 *

* Varies according to IP panel

Conclusion

As far as we know, this is the first comprehensive survey of specialists' opinion on IP providers. The number of specialists who participated in this survey is around 22% of the approximated 1,500 specialists in private practice in Singapore. The number of specialists could have been limited by the requirement for specialists to provide their names and MCR numbers. The results could be viewed as a reflection of the opinions of the general body of specialists. However, there could be selection bias, in that those with issues with the IP providers could have chosen to participate, while those who had no issues did not. In addition, as this was an electronic survey, specialists who did not have email or WhatsApp chat group access would not have been able to participate.

In summary, this survey shows that the majority of specialists surveyed had issues with IP panels, in terms of remuneration, difficulties in getting on the panels and patients having to seek care elsewhere. Patient referrals were also compromised due to limited choice of panel specialists. The pre-authorisation process sometimes caused delays in patients' treatment and there were instances when the pre-authorised amounts were insufficient to cover the total bill. During the pre-authorisation process, specialists were often asked to provide excessive information, and IP providers frequently questioned specialists' indications for treatment.

We hope this survey will assist IP providers, MOH and the respective professional bodies in their efforts to improve IP policies, for the benefit of all parties concerned.

References

1. Health Insurance Task Force. Managing the Cost of Health Insurance in Singapore. Available at: https://bit.ly/2G8GYWP.

2. Fee Benchmarks Advisory Committee Report. Available at: https://bit.ly/3slPtuT.